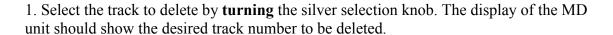

Tip 4-To Delete a Track from a Minidisk


With the minidisk inserted, do the following steps:





3. **Press** the silver selection knob. The display of the MD unit should read

4. **Press** the silver selection knob. The display of the MD unit should read



After completion of the above steps, the unit will be revert to Edit Mode. Refer to Tip 5 to learn how to exit the Edit Mode.